MINIMUM DISCLOSURE DOCUMENT 31 MARCH 2024

MANAGED BY: PORTFOLIOMETRIX - AUTHORISED FSP 42383

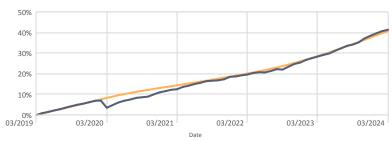
INVESTMENT OBJECTIVE

The PortfolioMetrix BCI Income Fund is an income generating portfolio with the objective to achieve a high level of sustainable income and stability of capital invested.

INVESTMENT POLICY

The portfolio will be managed in compliance with prudential investment guidelines for retirement funds in South Africa to the extent allowed for by the Act, subject to a maximum equity exposure of 10% of the portfolio's net asset value. Investments to be acquired for the portfolio may include equity securities, property securities, property related securities, interest bearing securities, non-equity securities, money market instruments, preference shares and assets in liquid form. The portfolio may also invest in participatory interests and other forms of participation in portfolios of collective investment schemes. The portfolio may from time to time invest in listed and unlisted financial instruments.

PERFORMANCE (Net of Fees)



PortfolioMetrix BCI Income Fund (A)

Fund Benchmark

Cumulative (%)	1 Year	3 Years	5 Years	10 Years	Since Inception
Fund	10.20	25.64	41.35	-	95.61
Fund Benchmark	9.48	23.00	40.67	-	89.52
Annualised (%)					
Fund	10.20	7.90	7.17	-	8.00
Fund Benchmark	9.48	7.15	7.06	-	7.61

Inception date: 15 Jul 2015

Annualised return is the weighted average compound growth rate over the period measured.

Risk Sta	tistics
----------	---------

Fund 1 Year 3 Years **Standard Deviation** 0.90% 1.22% Maximum Drawdown -0.22%

Highest and Lowest:

Calendar year performance since inception					
High	10.38%				
Low	4.55%				

MONTHLY RETURNS (%)

	JAN	FEB	MAR	APR	MAY	JUN	JUL	AUG	SEP	ОСТ	NOV	DEC	YTD
2024	0.9	0.7	0.5	-	-	-	-	-	-	-	-	-	2.15
2023	1.0	0.6	0.6	0.6	0.6	1.0	0.9	0.9	0.5	0.8	1.4	1.0	10.38
2022	0.2	0.4	0.3	0.6	0.3	-0.1	0.6	0.8	-0.2	1.2	1.1	0.5	5.74
2021	0.6	0.6	0.2	1.0	0.6	0.6	0.5	0.7	0.2	0.2	0.5	1.0	6.82
2020	0.7	0.1	-3.3	1.2	1.3	0.8	0.5	0.8	0.3	0.3	1.0	0.9	4.55
2019	1.0	0.8	0.8	0.9	0.6	0.6	0.7	0.8	0.7	0.6	0.5	0.6	8.82

FUND INFORMATION

Portfolio Manager: PortfolioMetrix Asset

Management Launch date: 15 Jul 2015 Portfolio Value: R 1 064 026 111 NAV Price (Fund Inception): 100 cents NAV Price as at month end: 111.38 cents JSE Code: **PMIFA** ISIN Number: 7AF000203154

ASISA Category: SA Multi - Asset Income

Fund Benchmark: SteFI + 1% p.a.

Minimum Investment Amount: None

#Monthly Fixed Admin Fee: Refer page 2 notes

Valuation: Daily Valuation time: 15:00 Transaction time: 14:00 Regulation 28: Yes

FEE STRUCTURE

0.69% (Incl. VAT) Annual Service Fee:

Performance Fee: None

* Total Expense Ratio (TER): Dec 23: 0.85% (PY: 0.85%) Dec 23: 0.00% (PY: 0.00%) Performance fees incl in TER: **Portfolio Transaction Cost:** Dec 23: 0.00% (PY: 0.00%) **Total Investment Charge:** Dec 23: 0.85% (PY: 0.85%) All percentages include VAT,

where applicable

Income Distribution (cpu)

Apr-23	May-23	Jun-23	Jul-23	Aug-23	Sep-23
-	-	2.17	-	-	2.36
Oct-23	Nov-23	Dec-23	Jan-24	Feb-24	Mar-24
-	-	2.34	-	-	2.39

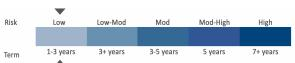
Date of Income Declaration: Date of Income Payment:

31 Mar/30 Jun/30 Sep/31 Dec

2nd working day of

Apr/Jul/Oct/Jan

RISK PROFILE



Low Risk

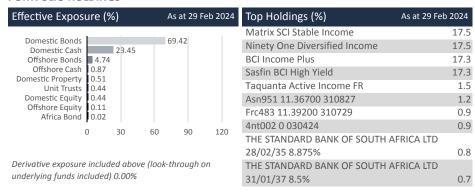
- This portfolio has no equity exposure or in some cases up to 10% equity exposure, resulting in low risk, stable investment returns. Where the asset allocation contained in this MDD reflects offshore
- exposure, the portfolio is exposed to currency risks. The portfolio is exposed to default and interest rate risks.
- The portfolio is suitable for shorter term investment horizons.



MINIMUM DISCLOSURE DOCUMENT 31 MARCH 2024

MANAGED BY: PORTFOLIOMETRIX - AUTHORISED FSP 42383

PORTFOLIO HOLDINGS



INFORMATION AND DISCLOSURES

Risks

Certain investments - including those involving futures, options, equity swaps, and other derivatives may give rise to substantial risk and might not be suitable for all investors. Where foreign securities are included in the portfolio there may be additional risks such as potential constraints on liquidity and repatriation of funds, macroeconomic risk, political risk, foreign exchange risk, tax risk, settlement risk as well as potential limitations on the availability of market information.

* Total Expense Ratio (TER)

Please note: A higher TER ratio does not necessarily imply a poor return, nor does a low TER imply a good return. The current TER cannot be regarded as an indication of future TER's. Transaction Costs are a necessary cost in administering the Fund and impacts Fund returns. It should not be considered in isolation as returns may be impacted by many other factors over time including market returns, the type of Fund, the investment decisions of the investment manager and the TER. The prior year ("PY") TER and Transaction cost calculations are based upon the portfolio's direct costs for the financial year ended 31 December 2023, whilst the underlying portfolios' ratio and cost calculations are based upon their most recent published figures, being 31 December 2023.

Effective Annual Cost:

Boutique Collective Investments adopted the ASISA Standard on Effective Annual Cost ("EAC"). The EAC measure allows you to compare charges on your investments as well as their impact on your investment returns prior to investing. For further information regarding the ASISA Standard on Effective Annual Cost and access to the EAC calculator please visit our website at www.bcis.co.za. BCI calculates the EAC as per the ASISA standard for a period of 3 years up till the most recent TER reporting period.

#Monthly Fixed Admin Fee: R15 excl. VAT which will apply to all direct investor accounts with balances of less than R100 000 at month end, unless an investor transacts online, in which case no such fee will be levied.

Total Investment Charges

* Total Expense Ratio (TER)	Transactional Cost (TC)	Total Investment Charge (TER & TC)
0.85%	0.00%	0.85%
Of the value of the Fund was incurred as expenses relating to the administration of the Fund.	Of the value of the Fund was incurred as costs relating to the buying and selling of the assets underlying the Fund.	Of the value of the Fund was incurred as costs relating to the investment of the Fund.

FAIS Conflict of Interest Disclosure

Please note that your financial advisor may be a related party to the co-naming partner and/or BCI. It is your financial advisor's responsibility to disclose all fees he/she receives from any related party. The portfolio's TER includes all fees paid by portfolio to BCI, the trustees, the auditors, banks, the co-naming partner, underlying portfolios, and any other investment consultants/managers as well as distribution fees and LISP rebates, if applicable. The portfolio's performance numbers are calculated net of the TER expenses. The investment manager earns a portion of the service charge and performance fees where applicable. In some instances portfolios invest in other portfolios which form part of the BCI Scheme. These investments will be detailed in this document, as applicable.

Investment Manager

Portfoliometrix Asset Management SA (Pty) Ltd is an authorised Financial Service Provider FSP 42383. Appointed sub-investment manager: Taquanta Asset Managers (Pty) Ltd (FSP 618).

- + Additional information, including application forms, annual or quarterly reports can be obtained from BCI, free of charge or can be accessed on our website www.bcis.co.za.
- 🕂 Valuation takes place daily and prices can be viewed on our website (www.bcis.co.za) or in the daily newspaper.
- + Actual annual performance figures are available to existing investors on request.
- + Upon request the Manager will provide the investor with portfolio quarterly investment holdings reports.

Management Company Information

Boutique Collective Investments (RF) (Pty) Limited Catnia Building,

Bella Rosa Village, Bella Rosa Street,

Bellville, 7530

Tel: +27 (0)21 007 1500/1/2

+ Email: clientservices@bcis.co.za + www.bcis.co.za

Custodian / Trustee Information

The Standard Bank of South Africa Limited Tel: 021 441 4100







About PortfolioMetrix

PortfolioMetrix is a global investment management business. Launched in 2010, we continue to support and empower advisers to provide bespoke and scalable investment solutions to their clients. Our proprietary integrated technology platform and investment management capability are the cornerstones to our offering.

Our investment proposition focuses on sound asset allocation theory and pragmatic, common sense implementation to create reliable investment strategies across asset classes and multi asset portfolios.

Our pioneering efforts have been recognised through multiple industry awards, including those for innovation, investment performance and process, disruption, client service and adviser satisfaction.

Contact

JOHANNESBURG Corner Main Office Park Payne Road, Bryanston +27 10 488 1281 infoSA@portfoliometrix.com

IRELAND
5 Marine Terrace, Dun Laoghaire, Co. Dublin,
A96 H9T8 +353 1 539 7244
infolE@portfoliometrix.com

CAPE TOWN
Constantia Emporium, Ladies Mile - Constantia
+27 10 488 1281
______infoSA@portfoliometrix.com

UNITED KINGDOM 66 Buckingham Gate London SW1E 6AU +44 20 7965 7533 infoUK@portfoliometrix.com

www.portfoliometrix.com

This document is only for professional financial advisers, their clients and their prospective clients. The information given here is for information purposes only and is not intended to constitute financial, legal, tax, investment or other professional advice. It should not be relied upon as such and PortfolioMetrix cannot accept any liability for loss for doing so. If you are a retail investor, your financial adviser can help explain the information provided. Any forecasts, expected future returns or expected future volatilities are not guaranteed and should not be relied upon. The value of investments, and the income from them, can go down as well as up, and you may not recover the amount of your original investment. Past performance is not a reliable indicator of future performance. Portfolio holdings and asset allocation can change at any time without notice. PortfolioMetrix Asset Management SA (Pty) Ltd is an Authorised Financial Services Provider in South Africa.

Boutique Collective Investments (RF) (Pty) Ltd ("BCI") is a registered Manager of the Boutique Collective Investments Scheme, approved in terms of the Collective Investments Schemes Control Act, No 45 of 2002 and is a full member of ASISA. Collective Investment Schemes in securities are generally medium to long term investments. The value of participatory interests may go up or down and past performance is not necessarily an indication of future performance. BCI does not guarantee the capital or the return of a portfolio. Collective Investments are traded at ruling prices and can engage in borrowing and scrip lending. A schedule of fees, charges and maximum commissions is available on request. BCI reserves the right to close the portfolio to new investors and reopen certain portfolios from time to time in order to manage them more efficiently. Additional information, including application forms, annual or quarterly reports can be obtained from BCI, free of charge. Performance figures quoted for the portfolio are from Morningstar, as at the date of this minimum disclosure document for a lump sum investment, using NAV-NAV with income reinvested and do not take any upfront manager's charge into account. Income distributions are declared on the ex-dividend date. Actual investment performance will differ based on the initial fees charge applicable, the actual investment date, the date of reinvestment and dividend withholding tax.BCI retains full legal responsibility for the third party named portfolio. Although reasonable steps have been taken to ensure the validity and accuracy of the information in this document, BCI does not accept any responsibility for any claim, damages, loss or expense, however it arises, out of or in connection with the information in this document, whether by a client, investor or intermediary. This document should not be seen as an offer to purchase any specific product and is not to be construed as advice or guidance in any form whatsoever. Investors are encouraged to obtain independent p